OFFICIAL

How to guide – making a Junior Ranger's booking.

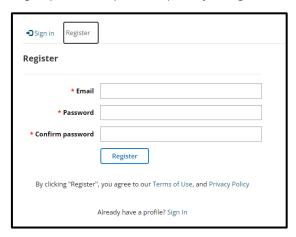
The Junior Ranger program has moved to a new booking platform. You might be wondering what's changed for you and your families.

Once activities open for booking, you can visit www.parkconnect.vic.gov.au/junior-ranger/ to see what is on offer.

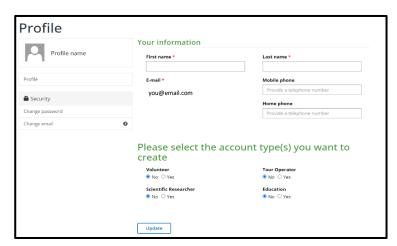
Before you book, you'll need to create a ParkConnect profile on the booking platform. Once you are logged in, you will be able to book into Junior Ranger activities by visiting the What's On tab on ParkConnect.

How do I make a profile?

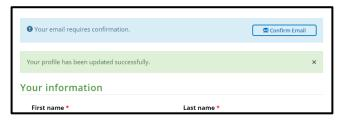
Visit <u>www.parkconnect.vic.gov.au</u> and click sign in, then select register. Enter your email address and create a password, then click the button that says *register*. If you already have a ParkConnect login, you can skip this step and just sign in.



Once you have clicked register, your profile page will load. Add your first and last name and your contact phone number(s). Scroll to the bottom of the page and click the button that says *update*.



Click the *confirm email* button at the top of the page. You will receive an email from ParkConnect asking you to confirm your login details. Once this step is complete, you can sign in.



OFFICIAL

How do I find activities?

Junior Rangers activities can be found under the What's On tab on ParkConnect. You can view and book into activities by selecting *Junior Rangers program* from the drop-down menu. You can also view activities that you are booked into for summer by selecting *My Junior Ranger bookings* from the drop-down menu. You must be signed in to make a booking and to view your upcoming bookings.



You can use the search bars at the top of the activities to search by park, activity name and/or date. Once you have found an activity you like, click the *book now* button and enter your contact details and number of children attending.

Why do I need a profile to view activities?

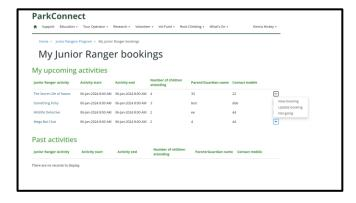
Creating a profile makes booking into an activity faster. It also means that all your bookings are saved in one place, so you can manage and cancel bookings easily.

Do I need to make a booking to attend an activity?

Families who wish to attend a Junior Ranger activity require a booking. This helps us to run safe and enjoyable activities in nature.

How do I manage or cancel a booking?

Select *My Junior Ranger bookings* from the drop-down What's On menu. Find the booking you wish to edit or cancel in your list of bookings. Click on the arrow and select 'not going'.



Who do I contact for more information/support?

Please email JuniorRangers@parks.vic.gov.au or call 131963 for more information and support.

OFFICIAL